

2017 Access Presentation Alachua County Facilities Management



Facilities Management Charlie R. Jackson, Facilities Director







Vision

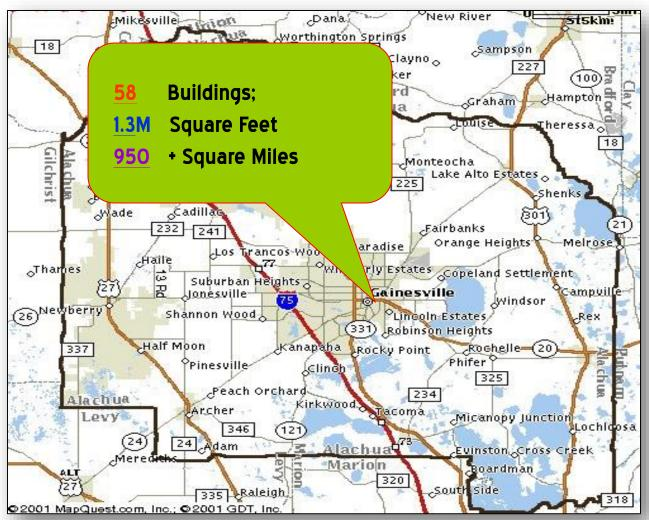
To operate a world-class Facilities Management Department that is efficient and responsive to the needs of its customers.

Mission

To design, construct, renovate, repair and maintain Alachua County's Facilities thereby providing a clean, safe, and energy efficient environment for our customers.



Buildings, Square Footage & Geographical Information





Statutory Requirements/Mandates

- ■F.S. Section 125.01 (1) C
- Article 5, State of Florida Constitution
- ■F.S. Chapter 633 Fire Code and Life Safety Standards
- Florida Fire Prevention Code Rule Chapter 69A
- ■Florida Building Codes, 2004









Services we provide

- Building Maintenance
 - Janitorial
 - Grounds
- Energy & Water Conservation
- Lease Management
- Building Design and Construction
- Space Planning & Allocation





Master Space Planning - Downtown

Recent/Planned Activities

- Purchase Josiah T. Wall Building (R)
- Renovation In Admin Building (IP)
 - County Manager's
 - County Attorney
 - Tax Collector
 - Civil Sheriff
 - EEO Office
- Built New Public Defender's Building (C)
- Sell old Public Defenders' Building (P)







Significant Current Capital Projects

- Fire Station # 9 Hwy 441/34th St
- Fire Station # 23 Waldo
- Public Defender's Building
- Administration Building Roof Replacement
- Tax Collectors Office
- Animal Service Kennels
- Solar Projects
 - Facilities Office
 - Josiah T. Walls Building





Fire Station #9– Hwy 441 &34th St





- Size 7,754 SF
- Total Cost \$2,934,681
- Construction Start Jan 2017
- Schedule Completion Dec 2017
- 20% Completion
- High Efficiency HVAC Systems



Fire Station #23 – Waldo Florida



60% Completion



New Public Defender's Building



Energy Efficient Design

On Time & Within Budget





Energy Reduction & Water Conservation Activities

Energy Conservation Measures

- Water Conservation
- Lighting Upgrades
- Building Technologies
- Mechanical Upgrades
- Building Envelopes





Jail HVAC, Roof Replacement and Energy Conservation Projects

Lee Pinkoson - Chair, Susan Baird - Vice Chair, Chuck Chestnut IV, Robert Hutchinson, Mike Byerly Sadie Darnell - County Sheriff, Betty Baker - County Manager, Dave Wagner - County Attorney









Start Date: October 12, 2010 Completion Date: December 2013

Project Cost: \$12.7M A&E Firm: GRAEF – USA, Inc.

Construction Manager: Peter Brown/

Moss Construction

Commissioning Agent: Affiliated Engineers Inc.

Solar Panels



92 Solar Panels Reduced Cost to Heat Water

ICON Water Project



Saves over 17M Gallons of Water Annually

Kitchen Remodel



Energy Star Appliances

Chiller Plant



Premium Efficient Water Cooled Chiller Plant

Laundry Room Upgrades



State of Art Washers and Dryers

Foam Roofing



High R-Value/Reduced Cost. Reduced HVAC Tonnage Load

Benefits to Citizens:

- Reduced Utility Cost
- •Reduced Electric, Gas and Water Cost
- •Reduced Green House Gas (GHG)
 Emission
- •Received Over \$106k in Gainesville Regional Utilities Rebates
- Reduced Maintenance Cost

Contacts:

Director of Jail: MAJ Charles Lee clee@alachuasheriff.org, Phone: (352) 491-4452

Project Coordinator: Bryan Schneider bschneider@alachuacounty.us, Phone: (352) 384-3190

Facilities Manager: Charlie Jackson crjackson@alachuacounty.us, Phone: (352) 374-5289

Energy Specialist: Charley Balanis cab@alachuacounty.us, Phone (352) 384-3195

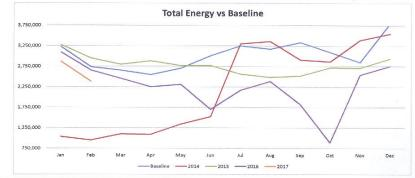
Building GREEN is 4 x GOOD

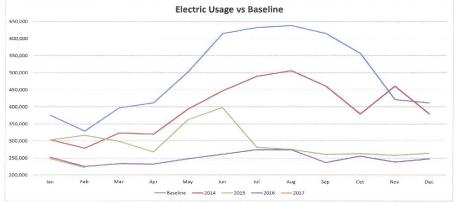
Good for the Present, Good for the Future, Good for the Planet, Good for the Bottom Line

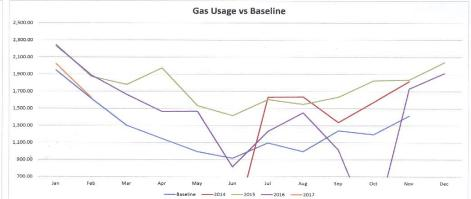
Alachua County Correctional

Current Totals (2017 Data through Feb)										
	Yr (To Date)	Month	Week	Date						
Electric	470,267	156,756	36,576	5,225	kWh					
Gas	3,649	1,216	284	41	Mbtu					
Previous Totals (2016 Data through Feb)										
	Yr (To Date)	Month	Week	Date						
Electric	477,504	159,168	37,139	5,306	kWh					
Gas	4,122	1,374	321	46	Mbtu					
Baselines (2009 through Feb)										
	Yr (To Date)	Month	Week	Date						
Electric	704,400	234,800	54,787	7,827	kWh					
Gas	3,561	1,187	277	40	Mbtu					
Savings (Energy)										
	Yr (To Date)	Month	Week	Date						
Electric	234,133	78,044	18,210	2,601	kWh					
Gas	-88	-29	-7	-1	Mbtu					

Cost Avoidance								
Energy Costs:	Energy Costs: 0.118		\$/kWh					
	0.99		\$/Mbtu					
	Yr to I	Date (Exp)		Month	Week		<u>Date</u>	
Electric	\$	27,628	\$	9,209	\$	2,149	\$	307
Gas	\$	(87)	\$	(29)	\$	(7)	\$	(1)
TOTAL	\$	27,541					\$	306



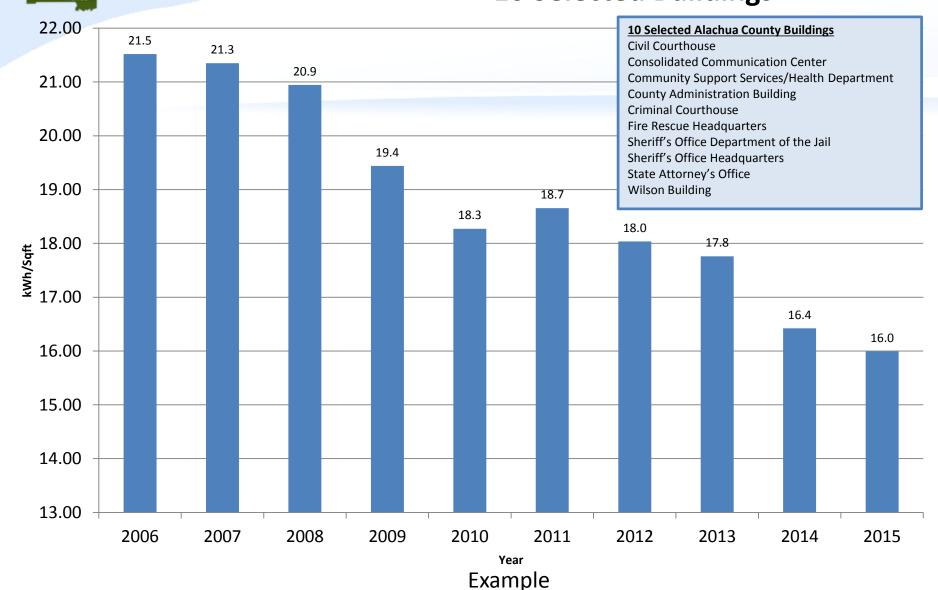








Annual Electricity Consumed per Square Foot 10 Selected Buildings









Questions?



If you should have any other questions please feel free to contact us at crjackson@alachuacounty.us